CALCULATOR PROGRAM PROCEDURES

TI CONNECT OVERVIEW

MOSTLY USED FOR TI-83S AND MOST TI-84S

CORDS

These cords are already connected to the student computers

• Only works with TI-83s



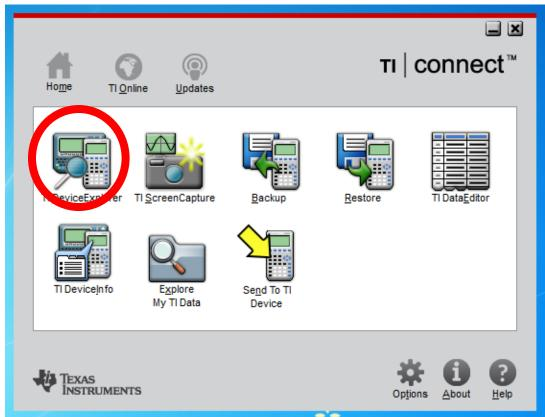
Works with TI-83 & most TI-84s
 Except for TI 84 Silver or CE edition



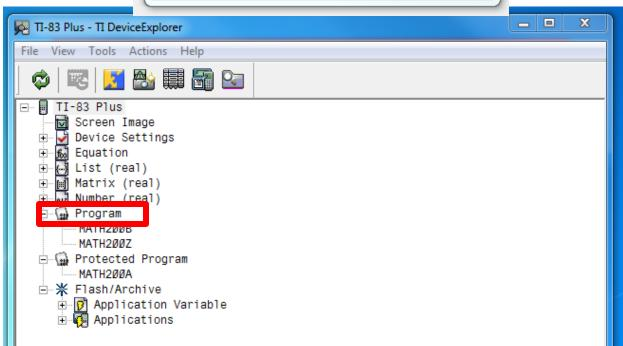
STEPS

- Plug one of the cords (see section above) into the calculator
 ***Make sure the calculator is ON
- 2. Double click on the TI Connect icon on the desktop
- 3. Click on the Device Explorer Icon, found on the TI Connect page
- 4. TI Connect will search for the device. Once it is found click on "Select".
- 5. Once the unit is found and selected, the Device Explorer window should display a list of Programs, Variable and Apps on the calculator ***IF the unit is NOT found try another cord, computer, or you may need to use the TI Connect CE program
- 6. Select the appropriate program(s) found in the "TI Calculator Apps" folder on the desktop.
- 7. Drag these programs into the Device Explorer menu, and release over the word "Program"
 ***be careful not to drop in Flash/Archive section or you will have to delete and repeat step 6
- 8. After several seconds you should see that program listed in the Device Explorer.
- 9. Close the window and unplug the calculator.
 - ***Be sure to test the program works correctly on the calculator otherwise you will have to repeat all the steps









TI CONNECT CE OVERVIEW

USED FOR TI-84 CE, PLUS, AND SILVER EDITIONS

CORD

- Works with TI-84 Plus, CE, & Silver editions
- These are NOT attached to the computers & tutors are able to check out to students if they use their student ID

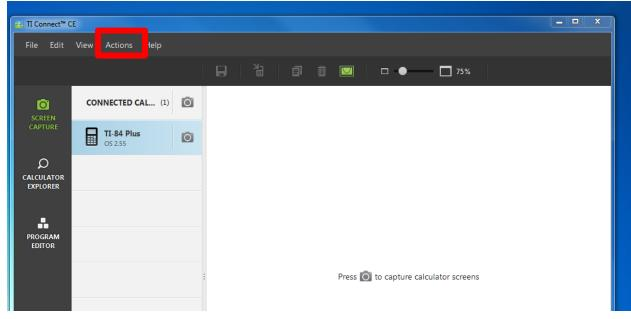


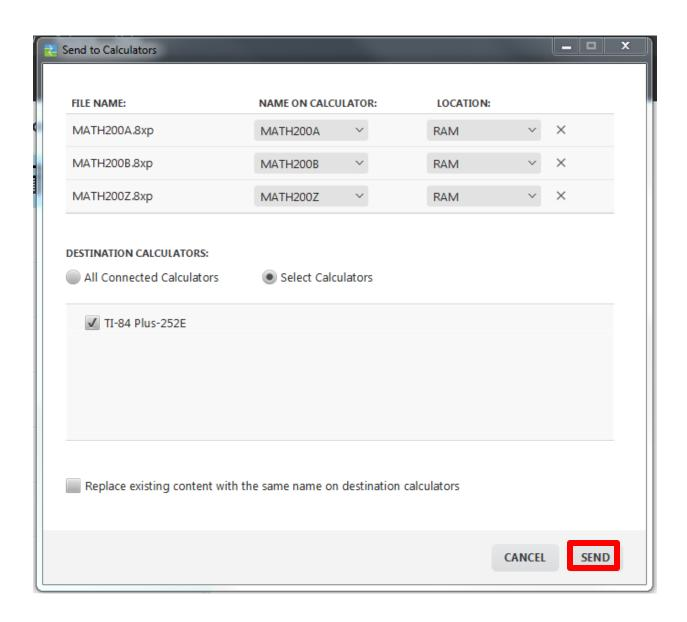
STEPS

- Plug the usb cord into the calculator
 ***Make sure the calculator Is ON
- 2. Go to the actions menus and select add files from computer (Ctrl+M)
- 3. Select the appropriate program(s) found in the "TI Calculator Apps" folder on the desktop.



- 4. Hit the SEND button in the Send to Calculator menu
- 5. Close the window and unplug the calculator.
 - ***Be sure to test the program works correctly on the calculator otherwise you will have to repeat all the steps





COMMON PROGRAMS FOR CYPRESS COLLEGE

MATH 115 STUDENTS

PIV

MATH 120 STUDENTS

- Math 200A
- Math 200B
- Math 200Z

MATH 130 STUDENTS

RIEMANN

MORE INFORMATION



Original TI Connect™ Software

TI Connect™ software enables connectivity between a computer and graphing calculator to simplify data transfer, operating system (OS) upgrades, Calculator Software Applications (Apps) downloads and more.

TI-73 Explorer™

TI-83 and TI-83 Plus Family

TI-84 Plus C Silver Edition

TI-84 Plus Silver Edition

TI-84 Plus

TI-86

TI-89/TI-89 Titanium

TI-92 and TI-92 Plus

Voyage™ 200

CBL™ System

CBR™ Motion Sensor (Mac Only)

Learn More

Vernier LabPro® (Mac Only)

TI Connect™ CE Software



Updated for the TI-84 Plus family

The latest CE version of TI Connect™ software supports all of the functionality of the original version through an enhanced interface that enables all actions through a single window on the laptop or desktop computer.

TI-84 Plus CE
TI-84 Plus C Silver Edition
TI-84 Plus Silver Edition
TI-84 Plus

Learn More